

# **Lightweight Steel Framing Details**

**GENERAL & WIND BEARING** 



### **Bailey Lightweight Steel Framing Details**

#### **Wall Elevations**

#### **Bailey Wind Bearing Walls (BWB)**

Lightweight Steel Framing (LSF) provides economical structural support for finishes under lateral wind loads on buildings where other structural components carry axial loads. BWB walls can be designed for a variety of deflection limits for finishes such as EIFS, Stucco, Metal Panel and Brick Veneer. Wind-Bearing LSF may be used in buildings of any height.

#### **Bailey Axial Loadbearing Walls (BAB)**

Lightweight Steel Framing (LSF) supports the combined axial and wind loads on interior and exterior walls. Buildings up to six stories in height can be framed using LSF. LSF works with a variety of floors including LSF Joists, ComSlab® composite flooring systems, OWSJ's and hollow precast concrete.

#### **Bailey Joists for Floors & Roofs**

Lightweight Steel Framing (LSF) Joists offer a wide range of span and load capabilities for commercial and residential floor systems and mezzanines. LSF ceiling Joist members can also be utilized for pitched, mansard and flat roofs. The use of Bailey LSF Joist members will provide support for interior drywall ceilings where long clear spans are required.

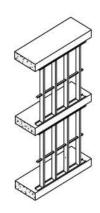
#### **Bailey Non-Loadbearing Walls (BNLB)**

Lightweight Steel Framing (LSF) provides an effective solution for interior non-load bearing walls and partitions. When combined with top track deflection members, bulkheads will resist buckling caused by deflection of floor and roof assemblies. Non-load bearing LSF provides a stable framework for drywall or other finished wall surface applications.

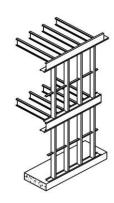
#### **Bailey Spandrel Walls**

Lightweight Steel Framing (LSF) accommodates a variety of spans for continuous strip window applications. LSF provides a stable, square platform in which glazing units and frames can be effectively installed.

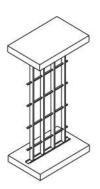
#### **Exterior Infill Walls**



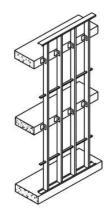
**Axial Load Bearing Walls** 



**Tall Interior Partitions** 



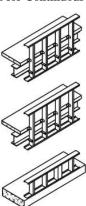
**Continuous Exterior Curtain Walls** 



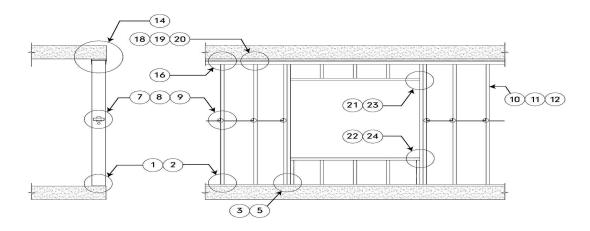
**Joists for Floors & Roofs** 



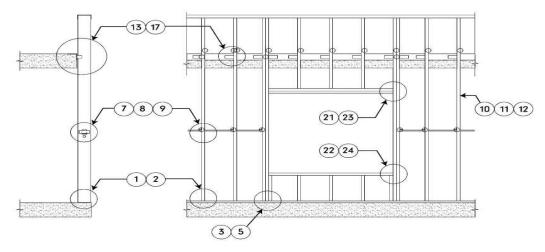
**Spandrel Walls for Continuous Strip Windows** 



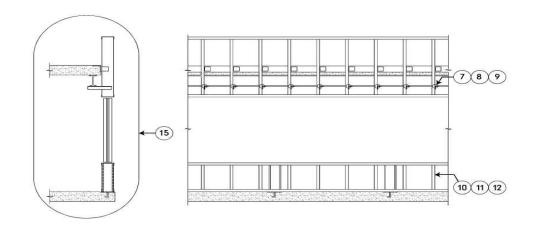
#### WIND LOADBEARING INFILL WALL



#### WIND LOADBEARING CONTINUOUS CURTAIN WALLS



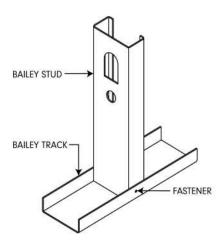
WIND LOADBEARING SPANDREL WALL FOR STRIP WINDOWS



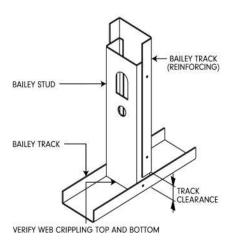
## **Bailey Lightweight Steel Framing Details**

#### **General Details**

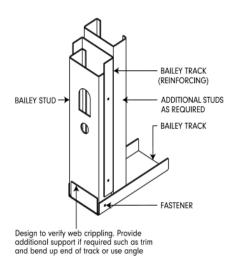
### 1 - Bailey Stud to Bailey Track



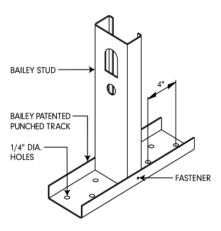
# ${\bf 3}-{\bf Bailey\ Stud\ Reinforced\ with\ Bailey\ Track}$



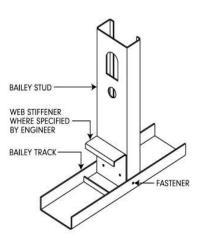
# **5** – Jamb Stud at Door Opening



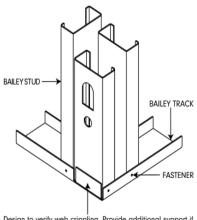
### 2 – Bailey Stud to Bailey Patented Punched Track



### 4 - Bailey Stud with Web Stiffener Reinforcing



## **6** – Bailey Stud to Bailey Track at Corners

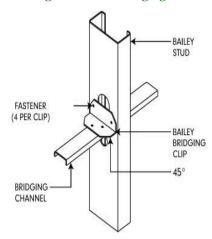


Design to verify web crippling. Provide additional support if required such as trim and bend up end of track or use angle

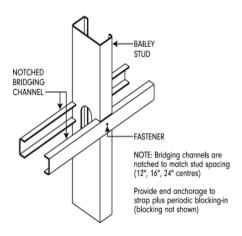
## **Bailey Lightweight Steel Framing Details**

#### **General Details**

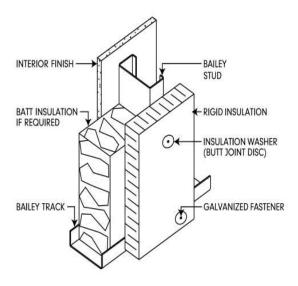
### 7 - Through-the-Stud Bridging



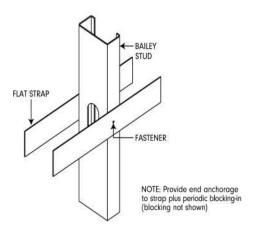
## 9 - Notched Channel Bridging



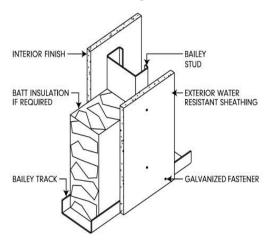
# $11-{\rm Exterior}\ {\rm Rigid}\ {\rm Insulation}$



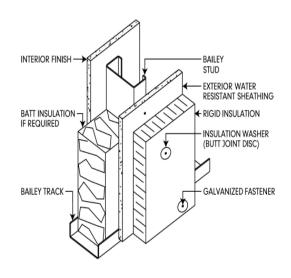
### **8** – Flat Strap Bridging



# 10 – Exterior Sheathing

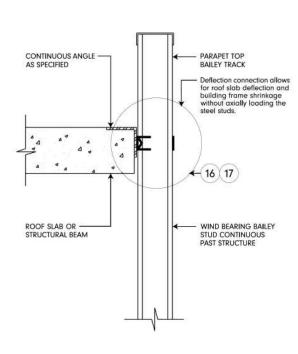


# $12 - \hbox{Exterior Sheathing and Rigid Insulation}$

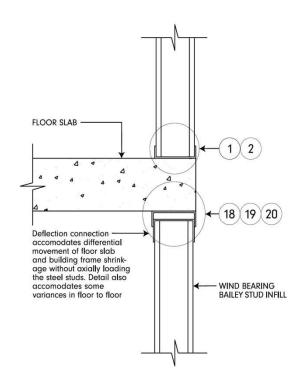


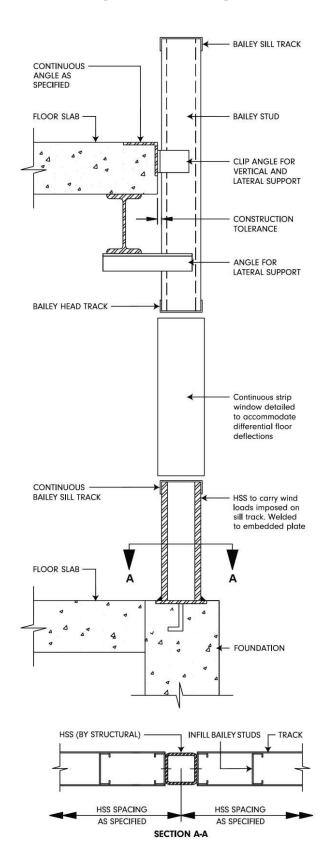
# $13 {\scriptstyle - \ Continuous\ Wind\ Bearing\ Stud\ at\ Parapet}$

# 15 – Spandrel Wall for Strip Windows



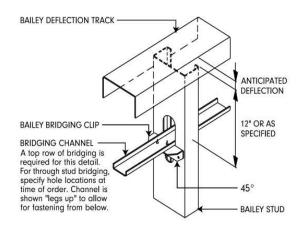
# $14-{\rm Wind\ Bearing\ Infill\ Wall}$



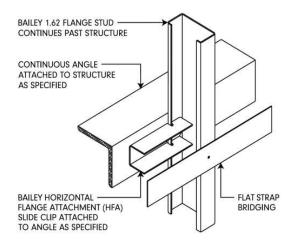


### **Bailey Lightweight Steel Framing Details** Wind Bearing Walls - Deflection Details

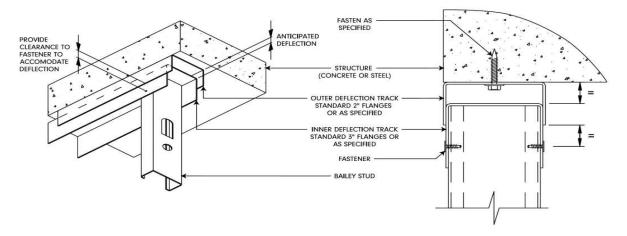
# $16-{\rm Single\ Deflection\ Track}$



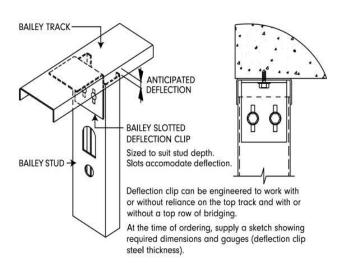
# $17-{\rm Horizontal\ Flange\ Attachment\ (HFA)\ Clip}$



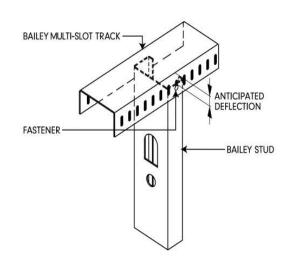
# 18 - Deflection Track



#### $19 - {\tt Slotted \ Deflection \ Clip}$ (Radius Wall Applications)

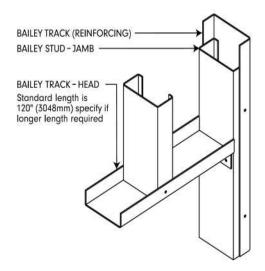


20 – Bailey Multi-Slot Track

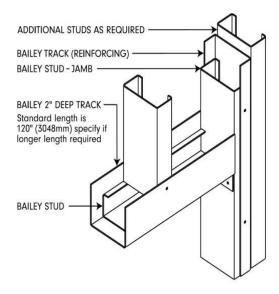


#### **Bailey Lightweight Steel Framing Details Wind Bearing Walls – Details at Openings**

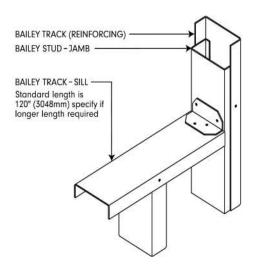
# $21-{\sf Head\ Track\ to\ Jamb\ Studs}$



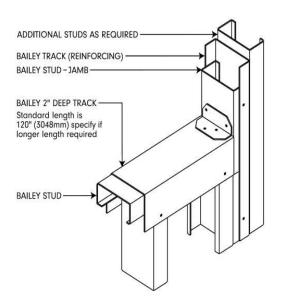
# $23 - {\tt Reinforced\ Head\ Track\ to\ Jamb\ Stud}$



# 22-Sill Track to Jamb Studs



# 24 – Reinforced Sill Track to Jamb Stud



The material presented in this document has been prepared for the general information of the reader. While the material is believed to be technically correct and in accordance with recognized good practice, it should not be used without first securing competent advice with respect to its suitability for any specific application. Bailey Metal Products Limited does not warrant or assume liability for the suitability of the material for any general or particular use.

